

CANOPIES | ALUMINIUM, STAINLESS STEEL, ALL-GLASS HANDCRAFTED WORKMANSHIP QUALITY





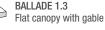
BALLADE Flat canopies



BALLADE 1.1 Flat canopy, closed



BALLADE 1.2 Flat canopy, transparent





BALLADE 1.4 Flat canopy with arch



BALLADE 1.6 Flat canopy with convex cover

BALLADE 1.5

pyramid cover

Flat canopy with

BALLADE 1.7 Flat canopy, suspended

SOLARIS Monopitch canopies



SOLARIS 2.1 Monopitch canopy, basic



SOLARIS 2.2 Monopitch canopy with clerestory



SOLARIS 2.3 Monopitch canopy, edged

SOLARIS 2.4

SOLARIS 2.6

SOLARIS 2.8



Monopitch canopy with laminated safety glass and round gutter SOLARIS 2.5

Monopitch canopy, filigree with V-gutter

Monopitch canopy, hipped







PRISMA Gable canopies



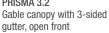
PRISMA 3.1 Gable canopy with 2-sided gutter, open front

Monopitch canopy with conical

braces and reversed slope



PRISMA 3.2











LUXOR

Pyramid canopies, 4-corner, spiked



LUXOR 4.1 Pyramid canopy, 4-corner, spiked, basic

LUXOR 4.2

PRISMA 3.3

PRISMA 3.4

PRISMA 3.6

gutter, open front

Gable canopy with

V-muntin, closed front

Gable canopy without mid-

dle muntin, with screwed covering strips, open front

Gable canopy with 3-sided



Pyramid canopy, 4-corner, spiked, with clerestory

LUXOR 4.3 Pyramid canopy, 4-corner, spiked, edged

ALPIN 5.3

long, edged

AI PIN

Pyramid canopies, 4-corner, long



ALPIN 5.1 Pyramid canopy, 4-corner, long, basic

Pyramid canopy, 4-corner,



DIAMANT

Pyramid canopy, 6-corner, spiked



Pyramid canopy, 6-corner,



Pyramid canopy, 6-corner, spiked, with clerestory



DIAMANT 6.3 Pyramid canopy, 6-corner,



Pyramid canopy, 6-corner, long



long





KRISTALL 7.1 Pyramid canopy, 6-corner,

KRISTALL 7.2 Pyramid canopy, 6-corner, long, with clorestory

KRISTALL 7.3 Pyramid canopy, 6-corner, long, edged

IRIS **Round canopies**



IRIS 8.1 Round canopy, basic, open front

Round canopy, sun design,

front open or closed

IRIS 8.2

IRIS 8.5

faceplate

LID 9.1





IRIS 8.4 Round canopy with stain-less steel strips, without middle muntin

Round canopy with



Basket canopies



Basket canopy with stainless steel strips and V-gutter

LID 9.2 Basket canopy with stainless steel strips and round gutter

PAGODE



PAGODE 10.1/PAGODE 10.2 Pagoda canopy with or without clerestory

EDEL Stainless steel canopies

EDEL 1 Stainless steel gable roof



FDFL 2 Stainless steel gable roof with brackets

EDEL 3 Stainless steel round roof

EDEL 4 Stainless steel round roof with brackets

EDEL 5 Stainless steel monopitch roof

QUARZ All-glass canopies



QUARZ 1 All-glass monopitch canopy with tension rods



QUARZ 2 All-glass round canopy with tension rods

2



spiked, basic

DIAMANT 6.2



spiked, edged

TITLE PAGE

LUXOR 4.1 | Square canopy with pyramid roof

EDEL 5 | Stainless steel monopitch roof

QUARZ 1 | All-glass monopitch canopy with tension rods

ENTRANCE WITH DESIGN AND WEATHER PROTECTION

Our canopies are available in aluminium, stainless steel and all-glass materials. You can choose from our 50 standard models or request for customised designs. Our range of accessories include lamination, special glazing, consoles and integrated lighting units. With Düpmann canopies, you have many possibilites to enhance your entrance areas with shade, protection and elegant look.

KEY BENEFITS

- available in different colours, materials & sizes
- 50 standard models or customised design
- wide range of accessories
- quality production



Quality production - corners are hand welded, grounded and powder coated in an environmentally friendly way.

CONTENTS

4
12
14
15



ALUMINIUN

LEFT SIDE | PRISMA 3.1 Gable canopy with 2-sided gutter, front open



SOLARIS 2.5 | Monopitch canopy filigree with V-gutter

SOLARIS 2.1 | Monopitch canopy basic

HANDMADE IN GERMANY

With our aluminium canopies, you will not get a mass produced product. Our canopies are individually handmade with excellent quality and accurate production.

All corners and end points are hand welded, grounded and powder coated in an environmentally way. With this kind of production, our aluminium canopies are durable, torsional, weather and scratch resistant.

DÜPMANN QUALITY SEAL

Our Quality Seal guarantees:

- usage of high quality and weatherproof materials
- precise manufacturing and meticulous workmanship
- excellent stability with torsional strength
- strict quality control.



Genuine only with Düpmann seal



DIAMANT 6.3 | Pyramid 6-corner spiky canopy edged

KRISTALL 7.1 | Pyramid 6-corner long canopy with right side panel

TAILORED TO YOUR NEEDS

With 40 standard models to choose from, our range of aluminium canopies are exceptionally wide. Customised designs are also available upon request. Our canopies are available in all RAL, DB, Metallic and hammertone colours.

OPTIONAL ACCESSORIES

Enhance the look of your canopy with our accessories:

- form-fitting side panels
- $-\operatorname{consoles}$
- integrated lighting unit

With these accessories, your canopy is not only used for weather protection, but also a design product.

ALUMINIUM



BALLADE 1.3 | Flat canopy with gable



SOLARIS 2.6 | Monopitch canopy hipped, with side panel



SOLARIS 2.1 | Monopitch canopy basic





PRISMA 3.4 | Gable canopy with V-muntin, front closed



BALLADE 1.1 | Flat canopy closed



ALUMINIUM

LEFT SIDE | LID 9.1 Basket canopy with stainless steel strips and V-gutter

SOLARIS 2.4 | Monopitch canopy with laminated safety glass and round gutter



LID 9.2 | Basket canopy with stainless steel strips and V-gutter





BALLADE 1.7 | Flat canopy suspended



SOLARIS 2.8 | Custom-made construction with round rain drain



IRIS 8.5 | Round canopy with faceplate

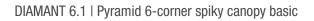


SOLARIS 2.1 | Entrance to a appartment building, multiple installations.



PRISMA 3.6 | Gable canopy without middle muntin, with

screwed covering strips, front open







IRIS 8.4 | Round canopy with stainless steel strips, without middle muntin



IRIS 8.3 | Round canopy moon design, front closed



SOLARIS 2.7 | Monopitch canopy with conical braces



BALLADE 1.2 | Flat canopy transparent

IRIS 8.2 | Round canopy, front closed





 $2-\text{LID}\ 9.2$ | Gutter, water flow to the left and right



BALLADE 1.4 | Flat canopy with arch



PRISMA 3.5 | Gable canopy with V-muntin and clerestory



PAGODE 10.2 | Pagoda canopy with clerestory



STAINLESS STEEL CANOPIES

EDEL 1 | Stainless steel gable roof

LEFT SIDE | EDEL 5 Stainless steel monopitch roof



EDEL 4 | Stainless steel round roof with brackets

EDEL 2 | Stainless steel gable roof with brackets

STAINLESS STEEL CANOPIES

Stainless steel material is often preferred for both practical and aesthetic reasons. It is resistant to corrosion and staining, maintaining the original appearance for decades. Our stainless steel canopies will seamlessly fit into modern architecture, retaining the look of the building.



ALL-GLAS

QUARZ 2 | All-glass round canopy with tension rods

ALL-GLASS CANOPIES

Our all-glass canopies are designed with elegance and simplicity. The modern Quarz glass canopies provide protection from rain, sun or snow. The transparency of glass offers brightness, clear lines and beauty into its architecture.

Our all-glass canopies are stable, secure and easy to install. They are directly bolted to the masonry steel tension rods.

ACCESSORIES

STANDARD COLOURS SMOOTH SILK GLOSS

STANDARD COLOURS FINE STRUCTURE MATT






SIDE FRAMES

Our selection of custom-fitted side frames provides weather protection and enhances the canopy look. Both the canopies and frames are manufactured using our own Düpmann aluminium profiles. They are available in all RAL, DB, Metallic and hammertone colours.

INTEGRATED LIGHTING UNITS

Almost all models can be optionally equipped with LED spotlights. These lighting units create a warm and atmospheric lighting for entrance areas.





Side panels with glass divider

Customised shapes



High quality, swivel and dimmable LED spotlights


Our focus is to provide solutions that meet every customer's needs. We do this by innovating our product lines and listening and understanding customers' requests. DÜPMANN Canopies – Handcrafted workmanship quality that is tailored to your needs.



TRIED AND TESTED | CE certified according to DIN EN 1090-EXC2



MADE-TO-ORDER | Customised designs and shapes are available upon request.



HANDWELDED CORNERS | Quality production produces durable canopies



POWDER COATED | No room for rust and dust





f 👫 in 🗡